Midterm Exam 1

Chem 3B, Fall 2016 Thursday, September 29, 2016 7:00 – 9:00 pm

Name _____

Student ID _____

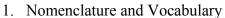
You have 120 minutes to complete this exam.

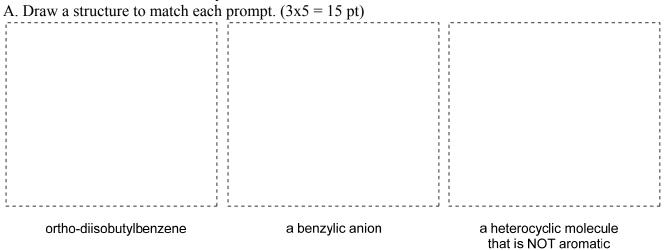
Please provide all answers in the space provided. Work drawn in the margins may not be picked up by the scanner and therefore will not be graded.

The last page of the exam is scratch paper. Please tear it off before you begin. It will not be collected, scanned, or graded, so make sure your answers are copied into the appropriate location on your exam.

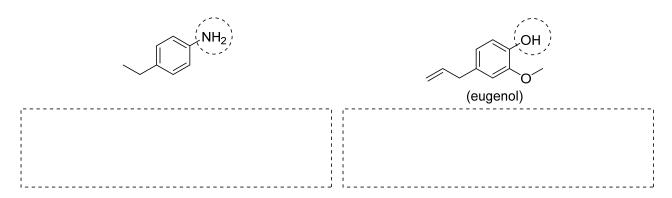
Point values are listed within each question. The exam is worth 200 points total.

Partial Periodic Table							
I	II	III	IV	V	VI	VII	VIII
н							He
Li	Be	в	С	Ν	0	F	Ne
Na	Mg	AI	Si	Ρ	S	CI	Ar
к	Са	Ga	Ge	As	Se	Br	Kr
Rb	Sr	In	Sn	Sb	Те	Т	Xe

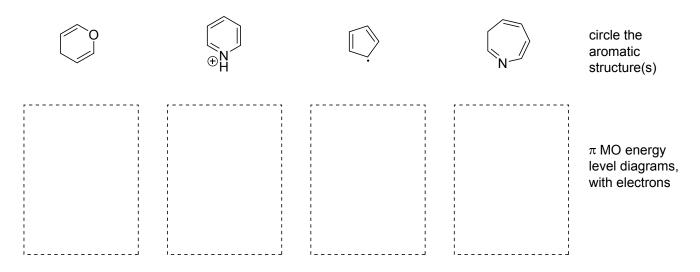




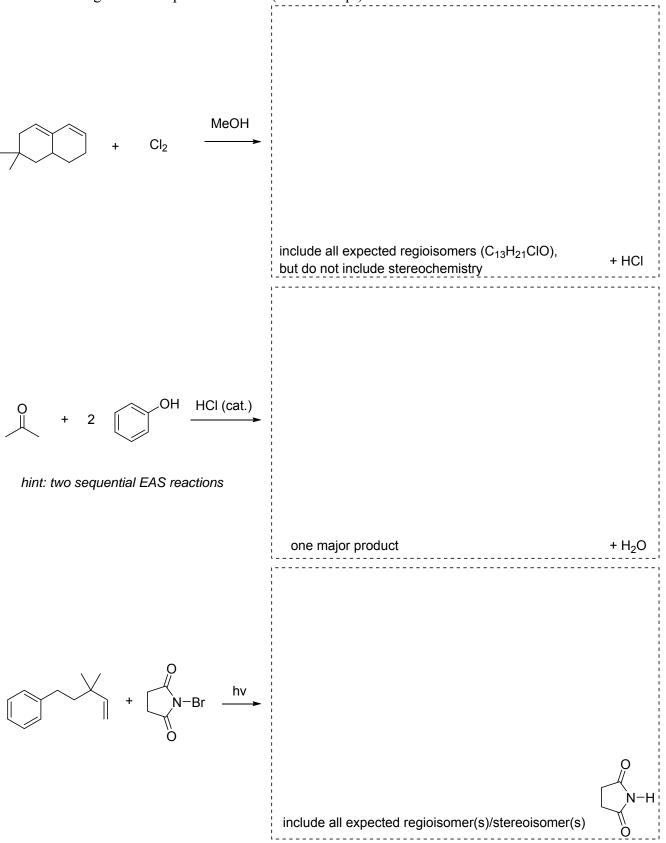
B. Provide systematic name for each of the following structures. In each name, use a "base chain" name that INCLUDES the circled group. (2x5 = 10 pt)



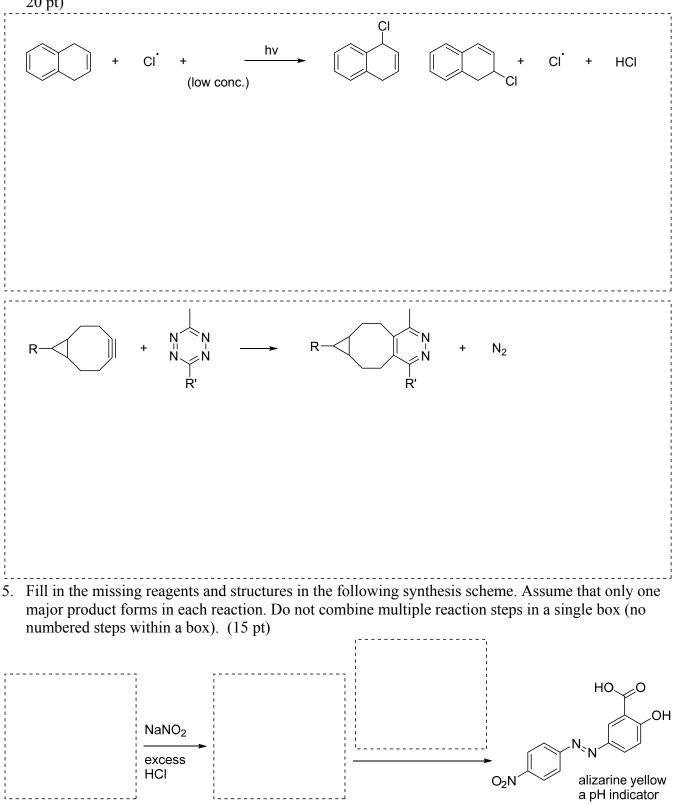
2. Draw a π energy level diagram for each of the four molecules below. Fill in the electrons. Circle the aromatic structure(s). (20 pt)



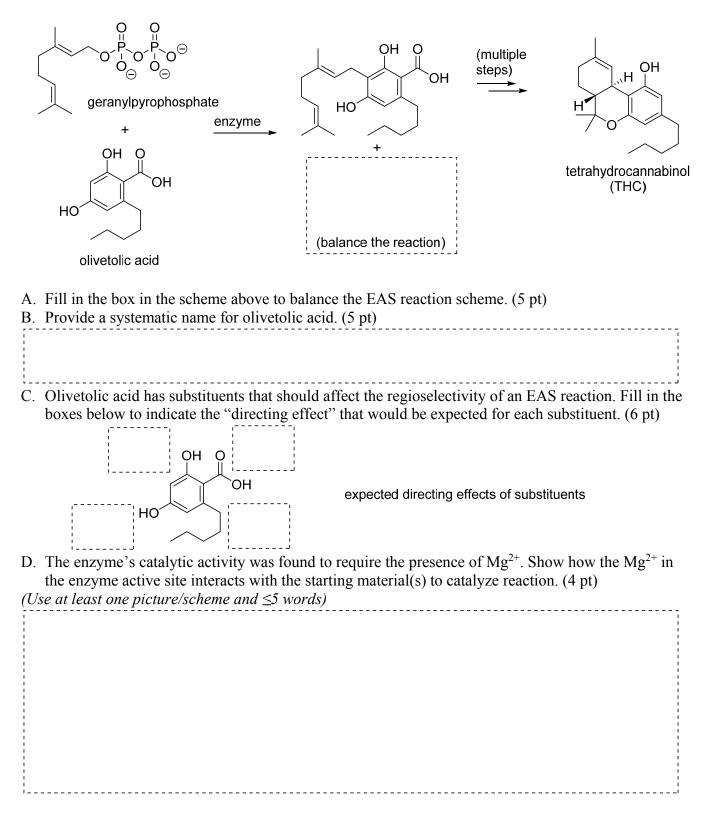
3. Predict the possible organic product(s) from the following reactions. Pay attention to any information given in the product boxes. (3x10 = 30 pt)



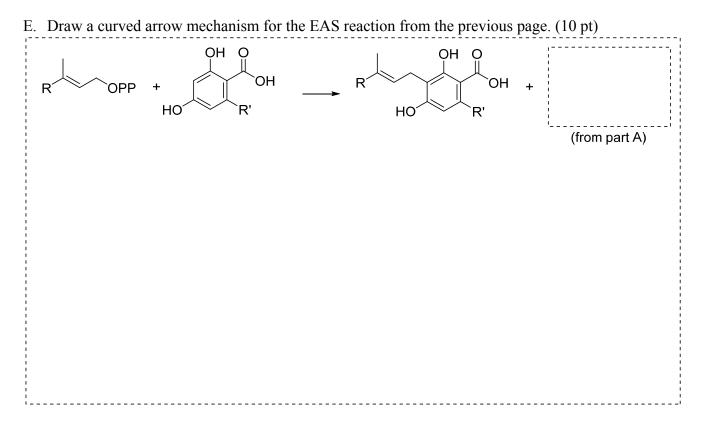
4. Draw a curved arrow mechanism for each of the reactions shown below. Your mechanism must account for all product(s) shown. (Note: For some of these reactions, there may be other possible products that are not shown. You only need to explain the product(s) pictured in the scheme) (2x10 = 20 pt)



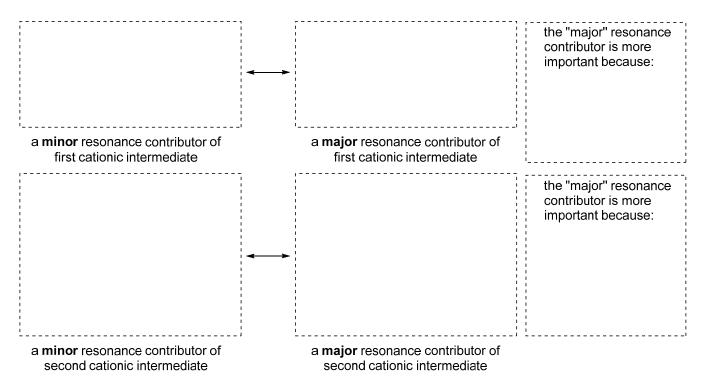
6. The biosynthesis pathway in marijuana (*Cannabis sativa*) plants that leads to the psychoactive compound tetrahydrocannabinol (THC) includes the enzyme-catalyzed electrophilic aromatic substitution reaction shown below.¹



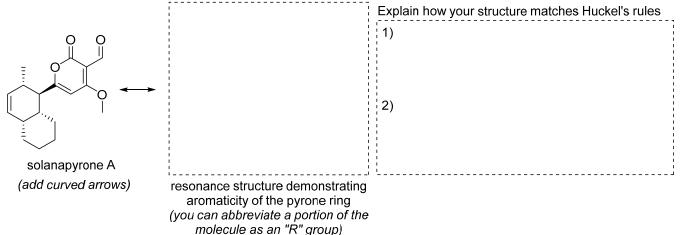
¹ Fellermeier, M.; Zenk, M. H."Prenylation of olivetolate by a hemp transferase yields cannabigerolic acid, the precursor of tetrahydrocannabinol" *FEBS Letters*, **1998**, *427(2)*, 283-285.



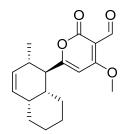
F. Your mechanism above should include **two sequential resonance-stabilized cation intermediates**. For each one, draw both a minor and a major resonance contributor in the spaces provided, and indicate why the major resonance contributor is more important than the minor one. (*A few words is sufficient, complete sentences are not required.*) (10 pt)

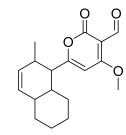


- 7. Solanapyrone A is a fungal toxin that inhibits the activity of mammalian DNA polymerase enzymes.²
- A. Solanapyrone A contains a heteroaromatic ring known as a "pyrone". Draw curved arrows and the resulting resonance contributor which clearly demonstrate why this pyrone ring is considered aromatic, and explain how Huckel's rules apply to the structure you drew. *(Hint: you must address two separate criteria to earn full credit for your explanation)* (10 pt)



B. On the structure of solanopyrone A below (left), draw all oxygen lone pairs, and clearly label the type of orbital (s, p, sp2, sp3) occupied by each one. (5 pt)





(add orbital labels for all lone pairs)

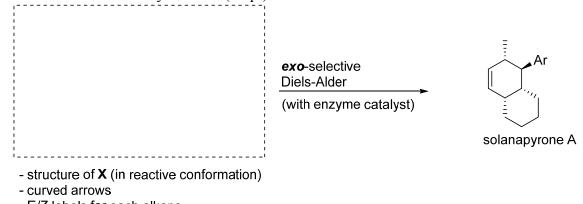
(add wedges/dashes to make enantiomer of solanapyrone A)

- C. Solanapyrone A is chiral molecule that is produced both enantioselectively and diastereoselectively by the fungus that it was isolated from.
 - i. Add wedged/dashed lines to the template above (right) to draw the enantiomer of solanopyrone A. (5 pt)
 - ii. Define "enantioselective" in 10 words or fewer (5 pt)

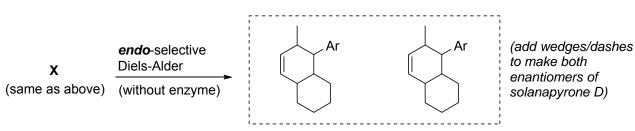
"enantioselective" means

² Mizushina, Y. *et. al.* "A Plant Phytotoxin, Solanapyrone A, Is an Inhibitor of DNA Polymerase β and λ ", *J. Biol. Chem.* **2002**, *27*(*1*), 630-638.

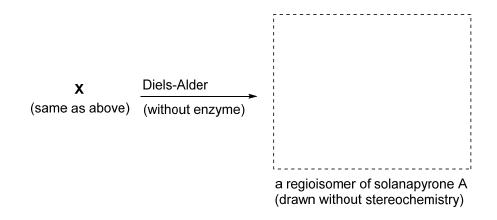
- D. The final step in the biosynthesis of solanapyrone A has been referred to (by researchers who isolated and characterized the enzyme involved) as an "enzyme-catalyzed exo-selective Diels-Alder reaction".³ Their use of "**exo/endo**" terminology in this reaction focuses on the relative position of the **aromatic pyrone ring**, which is abbreviated "Ar" throughout this whole page of the exam.
 - i. Draw the starting material **X** (in the reactive conformation) that would lead to solanapyrone A by a Diels-Alder reaction. Add curved arrows. Label the stereochemistry (E or Z) of each alkene in the structure you drew. (15 pt)



- E/Z labels for each alkene
- ii. In the absence of the enzyme catalyst, researchers found that the major product resulting from reaction of starting material X was the endo diastereomer, named solanopyrone D. Add wedges/dashes to the templates below to show both enantiomers of this endo diastereomer. (5 pt)



iii. Since both the diene and the dienophile are asymmetric, the uncatalyzed Diels-Alder reaction could theoretically also form a set of products that are regioisomers of solanapyrone A. Draw this regioisomer (without any stereochemistry). (5 pt)



³ Oikawa, H.; Katayama, K.; Suzuki, Y.; Ichihara, A. "Enzymatic Activity Catalysing Exo-selective Diels-Alder Reaction in Solanapyrone Biosynthesis", *J. Chem Soc. Chem Commun.* **1995**, 1321-1322.

Scratch Paper

Please tear this page off before you begin. It will not be collected, scanned, or graded, so make sure your answers are copied into the appropriate location on your exam.

Scratch Paper

Please tear this page off before you begin. It will not be collected, scanned, or graded, so make sure your answers are copied into the appropriate location on your exam.