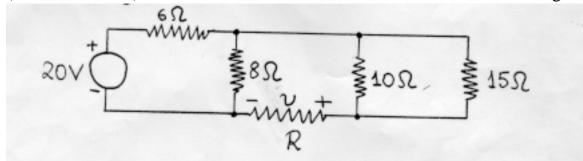
EECS 42, Spring, 1995 Midterm #1 Professor Paul Hagouel

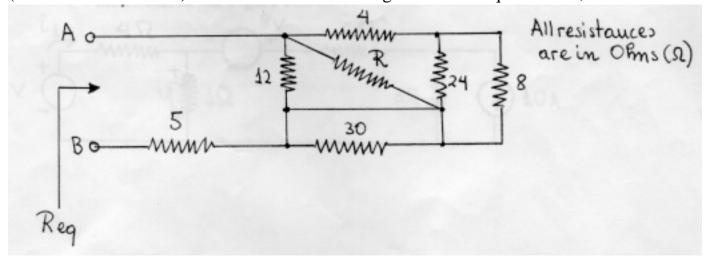
Problem #1

(Resistor circuits): If v = 2 V, find the resistance R of the circuit in the Figure below.



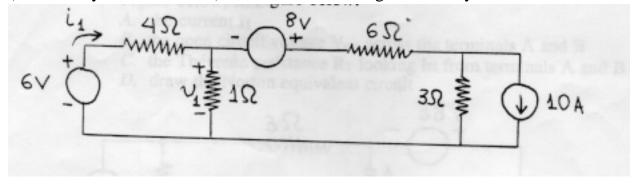
Problem #2

(Resistor combinations): If for the circuit in the Figure below Req = 9 Ohms, find the resistance R.



Problem #3

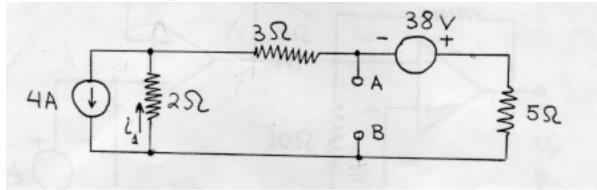
(Mesh analysis, KCL, KVL): Find i1 and v1 using mesh analysis for the circuit in the Figure below.



Problem #4

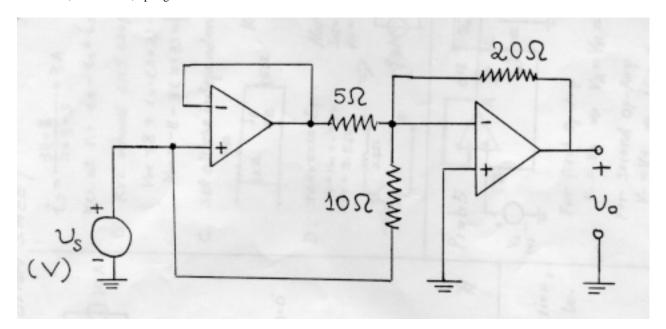
(Thevenin and Norton equivalent circuits): For the circuit in the Figure below, find:

- A. the current i1
- B. the open circuit voltage V0c across the terminals A and B
- C. the Thevenin resistance Rt looking in from terminals A and B
- D. draw the Norton equivalent circuit



Problem #5

(Operational Amplifiers): Determine V0 for the circuit below when all operational amplifiers are ideal.



Solutions!

Posted by HKN (Electrical Engineering and Computer Science Honor Society)
University of California at Berkeley
If you have any questions about these online exams
please contact mailto:examfile@hkn.eecs.berkeley.edu