Midterm 2 Ramesh November 1, 2010

Problem 1 (25 points)

A parallel plate capacitor has area $A = 20 \text{ cm}^2$ and a plate separation of d = 4 mm.

(a) If the breakdown field is $E_0 = 3 \times 10^6 V/m$, calculate the maximum voltage and charge the capacitor can hold.

The breakdown field is the minimum electric field at which a material ionizes; in air, this means a spark forms.

Maximum voltage:

$$V_{max} = E_0 d = 3 \times 10^6 \times 0.004 = 12 \text{kV}$$

To find the maximum charge corresponding to V = 12kV, we need the capacitance of the parallel plate capacitor,

$$C = \frac{\epsilon_0 A}{d} = \frac{8.85 \times 10^{-12} \times 0.002}{0.004} = 4.425 \text{pF}$$

The charge is determined from C = Q/V:

$$Q = CV = 1.2 \times 10^4 \times 4.425 \times 10^{-12} = 53.1$$
 nC

(b) A Teflon sheet (dielectric constant $\kappa = 2.1$) is slid between the plates, filling the volume. Find the new capacitance and maximum charge if the breakdown field is 25 times larger than air.

The dielectric increases the capacitance by a factor κ ,

$$C_{new} = \kappa \times C_{old} = 2.1 \times 4.425 \text{pF} = 9.2925 \text{pF}$$

The breakdown field, and hence the maximum voltage, increase by a factor of 25, so the new maximum voltage is $V_{new} = 25 \times 12$ kV= 300kV. The new maximum charge, $Q_{new} = C_{new}V_{new}$, is a factor of 2.1×25 greater than the old charge,

$$Q_{new} = 2.1 \times 25 \times Q_{old} = 2.8 \mu C$$

(c) Before the insertion of the Teflon plate, the plates are set to a voltage of 24V, and then the battery is disconnected. What are the energies in the capacitor BEFORE and AFTER the Teflon is inserted?

There are three equivalent formulas for the potential energy stored in a capacitor: $U = \frac{1}{2}QV = \frac{1}{2}CV^2 = \frac{1}{2}\frac{1}{C}Q^2$. The voltage V between the plates will change when the Teflon is inserted, but the charge Q remains constant; hence the most useful formula is $U = \frac{1}{2}\frac{1}{C}Q^2$.

The charge on the capacitor is $Q = CV = 4.425 \text{pF} \times 24 \text{V} = 106.2 \text{pC}$. Calculating the numbers,

$$U_{before} = \frac{1}{2} \frac{1}{4.425 \times 10^{-12}} (106.2 \times 10^{-12})^2 = 1.27 \text{nJ}$$

$$U_{after} = \frac{1}{2} \frac{1}{9.2925 \times 10^{-12}} (106.2 \times 10^{-12})^2 = 0.61 \text{nJ}$$

The potential energy *decreases* when the dielectric is inserted; the energy goes towards pulling the dielectric into the capacitor (see the challenge problem on worksheet E6).

(d) Suppose that the Teflon sheet in part (c) were only 2mm thick, and placed halfway between the plates. Find the electric field everywhere in the capacitor, and the new capacitance.

The arrangement is shown in figure 1. Before the dielectric is inserted, the electric field has magnitude $|\vec{E}| = \frac{24V}{4mm} = 6000V/m$. After the dielectric is inserted, the electric field in regions A and C (outside the dielectric) remains unchanged, $E_A = 6000V/m$. In region B (inside the dielectric), the electric field decreases by a factor of κ : $E_B = \frac{6000}{2.1}$ V/m= 2900V/m.

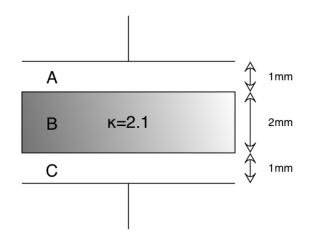


Figure 1: Capacitor with dielectric halfway between plates

Capacitance: Two methods to find the capacitance are 1. integrate $\Delta V = -\int \vec{E} \cdot d\vec{l}$, and 2. treat the arrangement as three capacitors in series, i.e. regions A, B, and C. I'll do the second method. Treating regions A and C like capacitors with $A = 20 \text{ cm}^2$, d = 1 mm, and no dielectric, the capacitances of A and C are

$$C_A = C_C = \frac{\epsilon_0 A}{1 \text{mm}}.$$

Treating region B like a capacitor with $A = 20 \text{cm}^2$, d = 2 mm, and dielectric constant $\kappa = 2.1$,

$$C_B = \frac{\kappa \epsilon_0 A}{2\mathsf{mm}}$$

Now add these three values following the prescription for capacitors in series:

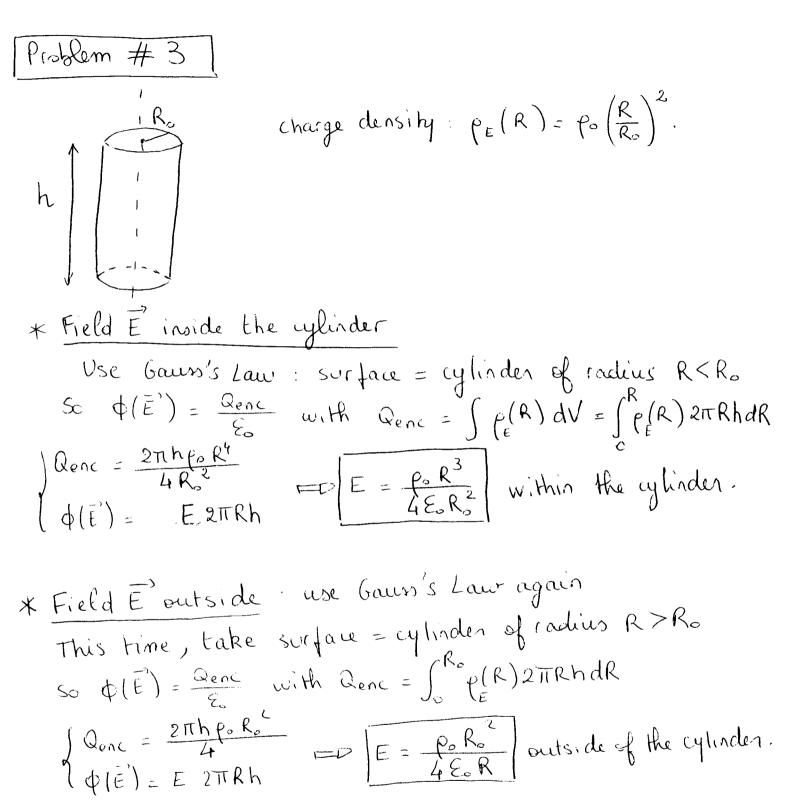
$$\frac{1}{C} = \frac{1}{C_A} + \frac{1}{C_B} + \frac{1}{C_C}$$
$$= \frac{1}{\epsilon_0 A} + \frac{2mm}{\epsilon_0 A} + \frac{1mm}{\epsilon_0 A}$$
$$= \frac{1}{\epsilon_0 A} \left(2mm + \frac{2mm}{\kappa}\right)$$
$$\Rightarrow C = \frac{8.85 \times 10^{-12} \times 0.002}{(2 + \frac{2}{\kappa}) \times 10^{-3}} = 6 \text{pF}$$

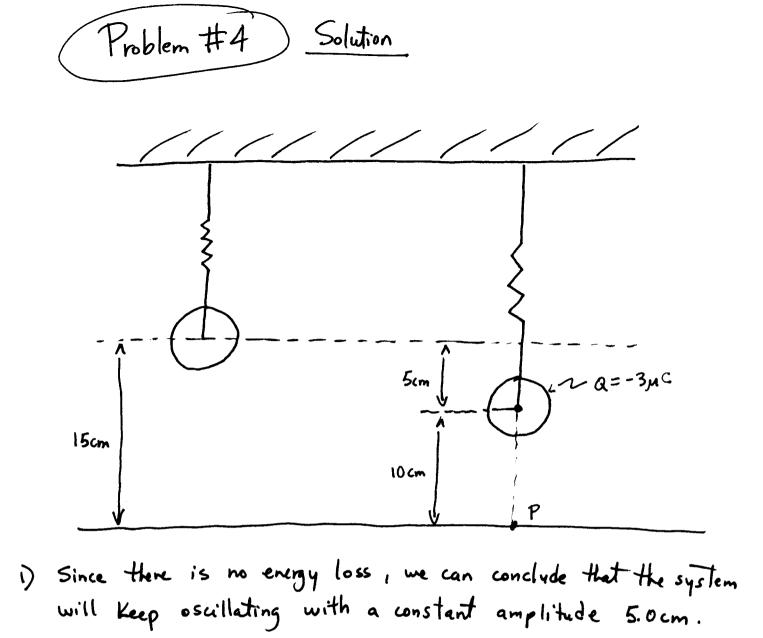
7B, Midterm #2, Prof. Ramesh, Fall 2010.

Problem # 2

* This field between
$$r = lnn$$
 and $r = 10n$
is $E = \frac{Q}{2\pi rh E_0}$ using Gauss's Law
with a surface = cylinder of radius r,
lingth h.
* To find the capacitance $C = \frac{Q}{V}$,
we need the difference of potenhal V
 $= V = \int_{+}^{+} \vec{E} \cdot d\vec{e}' = \int_{0}^{0.1} \frac{Q}{2\pi rh E_0} dr = \frac{Q}{2\pi h E_0} ln(\frac{0.1}{0.001})$
 $V = \frac{Q}{2\pi h E_0} ln(100)$
So $C = \frac{2\pi h E_0}{ln(100)}$ so $\left[\frac{C}{h} = \frac{2\pi E_0}{ln(100)}\right] \left[\frac{C}{h} = 1.2 \cdot 10^{11} F.m^{-1}\right]$
* To find V such as $E = 3.10^{4} N/c$ at $r = 5mn$, we
can write E in terms of V and r:
 $E = \frac{Q}{2\pi rh E_0} = \frac{2\pi h E_0 V/ln(100)}{2\pi rh E_0} = \frac{V}{c ln(100)}$
So $E = \frac{V}{(\ln(100))} = V = Er ln(100)$
 $V = Er ln(100)$
 $V = Er ln(100)$

7B, Midterm #2, Rofesser Ramesh, Fall 2010





2) Using harmonic oscillator techniques, we get that the distance parametrized by the sphere is given by $y = (0.050 \text{ m}) \cos(\omega t)$

7B Fall 2010 Midterm 2. Prof. R. Ramesh. 1/2

pref: 5
(a). energy density
$$U \in \mathcal{B}(q, 2) = \frac{f_{\pi}}{2} \left| E(x, q, 2) \right|^{2}$$
 ipt

$$E = \int \frac{Q}{q \pi G_{0}} \hat{r}^{2} \hat{r} \quad f_{\pi} \quad r_{\pi} R$$

$$C \quad f_{\pi} \quad r_{\pi} R$$

$$(C \quad f_{\pi} \quad r_{\pi} R)$$

$$(C \quad f_{\pi} \quad r_{\pi} R)$$

$$U = (r, 0, q) = \frac{f_{0}}{2} \cdot \frac{Q^{2}}{16\pi^{2} G_{0}^{2}} \cdot \frac{1}{r^{4}}$$

$$\int \frac{Q}{32\pi^{2} G_{0}} \frac{r_{\pi}}{r^{4}} \quad r_{\pi} R = \frac{Q}{32\pi^{2} G_{0}} \frac{r_{\pi}}{r^{4}} \quad r_{\pi} R = \frac{Q}{32\pi^{2} G_{0}} \frac{r_{\pi}}{r^{4}} \quad r_{\pi} R = \frac{Q}{2} \cdot \frac{Q^{2}}{16\pi^{2} G_{0}^{2}} \cdot \frac{1}{r^{4}}$$

$$= \frac{Q^2}{8\pi 60} \int_{R}^{\infty} dr = \frac{-Q^2}{8\pi 6} \frac{1}{r} \int_{R}^{\infty} \frac{Q^2}{32\pi 60} \frac{1}{r^4} + 4\pi r^2 dr$$

$$= \frac{Q^2}{8\pi 60} \int_{R}^{\infty} dr = \frac{-Q^2}{8\pi 6} \frac{1}{r} \int_{R}^{\infty} \frac{Q^2}{r^4} \frac{Q^2}{r^4} \frac{1}{r^4} + \frac{Q^2}{r^4} \frac{Q^2}{r^4} \frac{1}{r^4} + \frac{Q^2}{r^4} \frac{Q^2}{$$

ib) work needed to bring charge dQ to the surface of the sphere wy charge Q
$$3r^{t}$$
 is $dW = V(Q) dQ = \frac{Q}{4\pi r_{0}R} dQ$. 1 pt

So By games's low.

$$7pt = \frac{Q}{4\pi\epsilon_0 r^2} \quad pt = \frac{Q}{4\pi\epsilon_0 r^2} \quad pt = \frac{Q}{(E=0 \text{ inside conductor})} \quad pt = \frac{Q}{(E=0 \text{ inside conductor})} \quad pt = \frac{Q}{R} \quad r = \frac{Q}{4\pi\epsilon_0 r} \quad pt = \frac{Q}{4\pi\epsilon_$$

$$V(r) = \frac{Q}{4\pi 60 r}$$

=> $r = \frac{Q}{4\pi 60 V(r)} = \frac{2.42 \times 10^{-8} C}{4.\pi 60 \cdot 25V} = 8.70 \text{ m} 2pt$